Market Watch - 10



Jointly produced by:

WFP - Food Security Monitoring and Analysis System

- MoAC Department of Agriculture, Agribusiness Promotion and Marketing Development Directorate (ABPMDD)
- FNCCI Federation of Nepalese Chamber of Commerce and Industries **CIPF – Consumer Interest Protection Forum**

HIGHLIGHTS

- The two percent increase in the price of coarse rice this month signals the end of the seasonal downward trend in prices after the paddy harvest. The price of coarse rice remains 17 percent higher than the same period last year.
- The price of musuro decreased by three percent, but remains 35 percent higher than the same period last year.
- Wheat prices have remained relatively constant compared to last month, but have increased by two percent over the same period last year.
- The recent report of bird flu in the Eastern border town of Jhapa has resulted in a 28 percent decrease in the price of chicken in Kathmandu.

NATIONAL MARKET DEVELOPMENTS

- The seasonal downward trend in rice prices appears to be ending. Coarse rice prices have increased by two percent over last month. Prices are expected to continue increasing until the next harvest.
- Over the last month, the price of *musuro* (broken lentil) declined by three percent with the price of wheat flour relatively stable.
- Mustard oil and soybean oil prices have decreased by 3.5 and 2 percent respectively; this is largely attributable to price reductions of Indian commodities now reaching markets in Nepal.
- Food prices remain higher compared to the same period last year. Coarse rice is up by 17 percent, musuro (broken lentil) by 35 percent, and cooking oils by approximately 30 percent.
- Wheat price has shown a modest increase of two percent compared to the same period last year.
- The recent bird flu case in Eastern Terai has adversely affected the poultry business by billions of rupees. The price of chicken has gone down in Kathmandu by 28 percent in the last two weeks alone, while the prices of mutton and fish have gone up significantly.

MARKET OUTLOOK

- Coarse rice prices have increased by two percent over last month. Prices are expected to continue increasing until the next harvest. This upward price trend for coarse rice needs to be closely monitored.
- The government of Nepal is working to contain the recent outbreak of bird flu in the Eastern Terai; however, its impact on the poultry industry including meat prices needs to be closely monitored.
- Temporary repairs to the Koshi river have been completed which should result in the reopening of the damaged portion of the East- West highway. This will improve the movement of goods from the Eastern Terai to the rest of the country, which could translate into decreased commodity prices.
- The cost of transportation still remains high in spite of some reduction in fuel prices

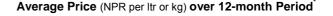
* Average prices are taken from markets listed in the back of this report, but does not include Hill & Mountain No Road' markets

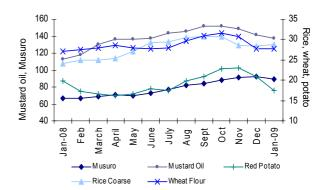
** Change in price considers all markets shown in this report

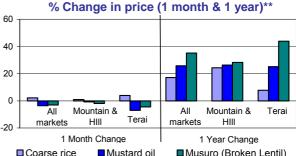
MARKETS/ COMMODITIES WITH LARGEST CHANGE

Largest increases in retail prices of key commodities						
District or Commodity	Current price (NRs/kg/L)	% change 1 month	Observation			
Coarse rice Morang Pokhara	24 37	6.7% 5.7%	Could signal a move towan increasing prices until the next harvest.			

Largest decreases in retail prices of key commodities							
District or Commodity	Current price (NRs/kg/L)	% change 1 month	Observation				
Kathmandu Chicken	140	- 28%	Decreased demand over fears of bird flu.				
Red Potato	Average: 17.55	-18.4%	Recent harvest of potato				







Musuro (Broken Lentil)

Market Watch is produced by WFP Nepal in collaboration with the Agri-business Promotion and Marketing Development Directorate, Federation of Nepalese Chambers of Commerce and Industries (FNCCI) and Consumer's Interest Protection Forum. This is an initiative to provide timely information and alerts on price and market developments All information products produced by the FSMAS are available on the UN Nepal Information platform (www.un.org.np) or on the WFP website: www.wfp.org/odan For more information please contact: Food Security Monitoring and Analysis Unit, United Nations World Food Programme, Patan Dhoka Road, Lalitpur, PO Box 107, Tel 5542607 ext 2420-5



larket	Commodity	Current price (NRS per Kg/Lt.)	Chang 1 m	je in pric 3 m	ce (%)* 1 yr		age mo ange o 3m	-
		Major	consum	er mark	ets			
	Coarse rice	40.0	0.0	1.3	40.4			
	Wheat flour	34.5	32.7	27.8	43.8			
qu	Soyabean oil	125.0	6.4	6.4	27.6			
Kathmandu	Chicken	167.50	-15.2	-16.3	21.8	▼	▼	
	Mustard oil	132.50	3.1	-3.3	29.3			
	Mas (black gram)	85.50	-0.6	-1.7	27.6			
	Musuro	97.50	-5.3	0.5	40.3	▼		
	Potato - red	18.50	-5.1	-15.9	-15.9	▼	▼	▼
	Coarse rice	37.00	5.7	10.4	56.9			
	Wheat flour	28.00	0.0	1.1	0.0			
-	Soyabean oil	130.00	10.6	10.6	38.4			
lara	Chicken	235.0	0.0	0.0	25.1			
Pokhara	Mustard oil	155.00	8.8	3.3	40.9			
Δ.	Mas (black gram)	80.00	0.0	-1.2	0.0			
	Musuro	100.00	1.0	-4.3	35.2			
	Potato - red	19.50	-7.1	0.0	-25.0			-
				i market		•		
	Coarse rice	24.00	6.7	-5.1	9.1		•	•
	Wheat flour	27.00	-6.6	1.9	4.7	•	•	•
5	Soyabean oil	115.0	-2.1	-2.1	22.3			
Biratnagar	Chicken	195.0	0.0	3.2	13.4			
atn	Mustard oil	127.50	-1.9	-8.9	23.5			
Bir	Mas (black	75 75	2.0		00.0			
	gram)	75.75	3.8	14.1	26.3			
	Musuro	75.75	-17.2	-15.8	18.4			
	Potato - red Coarse rice	- 13.25	-36.9	-33.8	10.4	•	•	•
	Wheat flour	- 20.70	-13.0	-13.8	- -15.5	-	-	-
	Soyabean oil	180.0	0.0	-13.8	28.6			
Ē	Chicken	180.0	0.0	12.5	28.6			
Birgun	Mustard oil	124.00	-6.1	-11.4	20.0			
Bi	Mas (black					•	•	
	gram)	70.20	-4.1	-5.8	5.1			
	Musuro	92.60	-1.1	-0.4	44.7			
	Potato - red	11.00	-29.0	-19.1	-26.7	•	•	
	Coarse rice	21.00	5.0	-1.2	0.0			
	Wheat flour	20.50	-7.5	-0.8	2.5			
nnj	Soyabean oil	118.3	7.6	7.6	57.8			.
alg	Chicken	185.0	0.0	2.8	15.6			
Nepalgunj	Mustard oil Mas (black	130.00	0.0	-1.3	13.0	•	•	
_	gram)	64.00	12.3	3.5	-8.6			
	Musuro	85.00	-7.1	12.8	54.5	▼		
	Potato - red	9.00	-46.3	-55.0	-55.0	V	▼	▼
	Coarse rice	22.00	-2.2	-21.4	-		▼	-
	Wheat flour	18.00	-22.4	-28.0	-	▼	▼	-
dhi	Soyabean oil	130.0	10.6	10.6	38.4			
Igac	Chicken	200.0	0.0	0.0	-			-
Dhangadhi	Mustard oil Mas (black	100.00	-28.1	-33.3	-	▼	•	-
Ō	gram)	65.00	-13.3	-38.1	-	▼	▼	-
	Musuro	90.00	0.0	15.4	-			-
	Potato - red	11.00	-53.9	-60.7	-	▼	▼	-

* Price comparisons are based on available data. Data received	after	last
been incorporated into the previous month prices as applicable		

A Price increase above normal price fluctuation Normal price fluctuation

Price decrease below normal price fluctuation
Price fluctuation is considered normal if the price change is within 5% for 1 month, or within 10% for 3 months or within 15% for one year.

Market	Commodity	Current price (NRS per Kg/Lt.)	Change in price (%)* 1 m 3 m 1 yr			Average monthly change over 1m 3m 1yr		
	Coarse rice	25.0	6.4	-2.0	6.4			
	Wheat flour	23.0	0.0	-5.9	0.0	•		
ŋ	Soyabean oil	120.0	4.4	-4.0	14.3			
Jaw	Chicken	170.0	0.0	2.1	30.8			
Bhairahawa	Mustard oil	150.0	0.8	0.0	36.4			
	Mas (black gram)	70.00	7.7	12.9	7.7			
	Musuro	98.00	3.2	10.1	58.1			
	Potato - red	8.00	-3.03	-3.03	-	•	•	-
		d mountain					_	
	Coarse rice	24.00	0.0	-18.6	-4.0		•	
σ	Wheat flour	26.50	0.0	-11.7	-14.5			
kuta	Soyabean oil	130.0	0.0	0.0	39.8			.
Dhankuta	Chicken Mas (black	250.0	0.0	19.0	78.6		•	•
둼	gram)	85.50	3.6	-2.3	6.9			
	Musuro	100.0	11.1	17.6	53.8			
	Potato - red	18.00	-10.0	-10.0	-28.0	V	•	•
	Coarse rice	26.00	0.0	-7.1				-
	Wheat flour	32.00	8.0	6.7	-			-
g	Soyabean oil	135.0	0.7	0.7	-			-
Rolpa	Chicken Mas (black	202.5	0.0	1.3	-	•		-
	gram)	85.00	6.3	6.3	-			-
	Musuro	90.00	0.0	16.1	-		.	-
	Potato - red	25.00	9.9	19.0	-			-
	Coarse rice	25.00	0.0	-22	0.0		-	
ıgar	Wheat flour	30.00	0.0	-28.6	0.0			
Sanfebagar	Chicken Mas (black	250.0 80.00	0.0 0.0	25.0 14.3	25.0 0.0			
Sa	gram) Musuro	80.00	0.0	6.7	23.1			
	Potato - red	40.00	-20.0	-20.0	0.0	-	-	
	Coarse rice	45.00	0.0	0.0	28.6		`	
	Wheat flour	45.0	-39.6	-18.2	-2.2		-	.
	Soyabean oil	150.0	-16.7	-16.7	36.4		• •	
Jumla	Chicken	260.0	0.0	-9.1	4.0			•
ηſ	Mas (black						_	
	gram)	72.50	3.6	-33.8	-9.4			
	Musuro	80.50 19.75	0.6 -1.3	-2.4 9.7	0.6 31.7			
	Potato - red Hill and	Mountain r				-055	-	•
	Coarse rice	40.0	0.0	0.0	25.0	•		
σ	Wheat flour	160.0	+6.7	+6.7	-4.0			-
Humla	Soyabean oil	280.0	0.0	0.0	40.0	.		
Ĩ	Beans	45.0	-10.0	-10.0	-			_
	Potato - red	30.0	20.0	0.0	20.0			
	Coarse rice	70.0	-6.7	-12.5	25.0	•		
	Wheat flour	90.0	0.0	-10.0	0.0	•	•	•
_	Soyabean oil	200.0	0.0	-	11.1		-	
Dolpa	Beans	90.0	-10.0	-10.0	-	•		-
ă	Mas (black gram)	130.0	0.0	7.1	-			-
	Musuro	170.0	0.0	21.4	-			_
	Potato - red	170.0	-53.1	-50.0	_		-	-
	Coarse rice	-	-00.1	-30.0	-	_	_	-
a	Wheat flour	42.0	0.0	-	-2.3	•	-	•
	Beans	70.0	0.0	-	-		-	-
Bajura	Mas (black							
ш	gram)	80.0	0.0	-	-		-	-
	Musuro	100.0	-	-	-		-	-
	Potato - red	30.0	0.0	-	-	•	-	-